Product data sheet

Connectors for medical applications

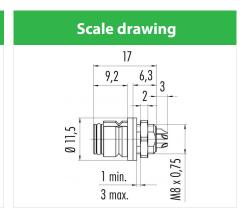


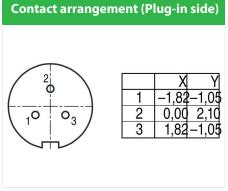
Product description Snap-In IP67 (subminiature) female panel mount connector, Contacts: 3, shielding is not possible, solder, IP67

Area Snap-In IP67 (subminiature) series 620

Order number 99 9208 050 03

Illustration





> 500 Mating cycles

You can find the component part drawing and assembly instructions on the next page.

Technical data

General values

Connector design
Connector locking system
Termination
Wire gauge (mm)
Wire gauge (AWG)
Upper limit temperature
Lower limit temperature
Customs tariff number
Packaging Unit

female panel mount connector snap solder max. 0.25 mm² max. 24 85 °C - 25 °C 85369010

100,000

Electrical values

Rated current (40 °C) 3 A Rated voltage 125 V Rated impulse voltage 1500 V Pollution degree 2 Overvoltage category П Insulating material group $\geq 10^{10} \, \Omega$ Insulation resistance EMC compliance shielding is not possible Degree of protection

Material

Mechanical operation

Contact material CuSn (bronze)
Contact plating Au (gold)
Contact body material PA (UL94 HB)
Housing material PA

Product data sheet

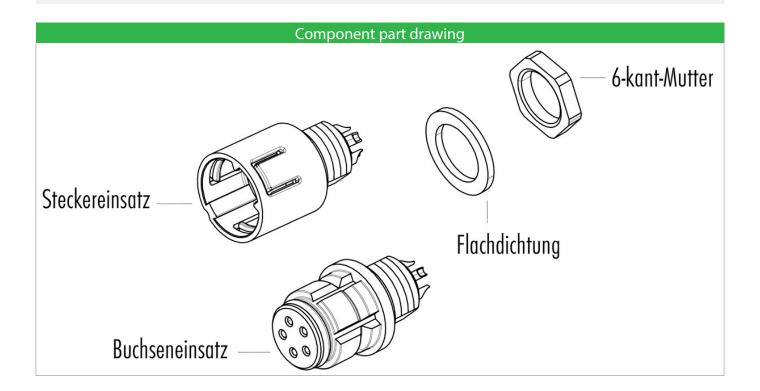
Connectors for medical applications

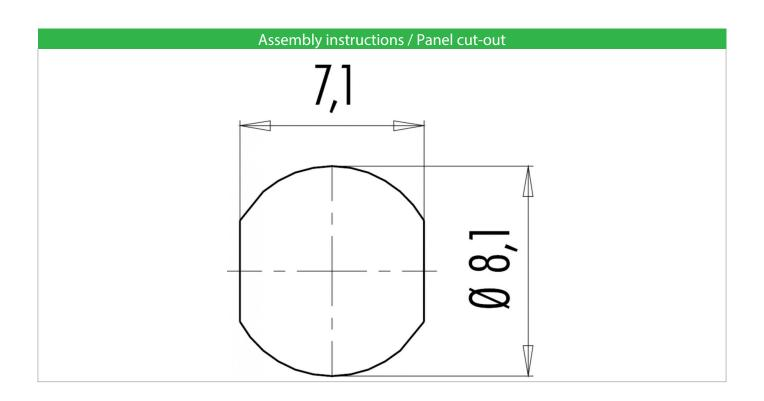


Product description Snap-In IP67 (subminiature) female panel mount connector, Contacts: 3, shielding is not possible, solder, IP67

Area Snap-In IP67 (subminiature) series 620

Order number 99 9208 050 03





Product data sheet

Connectors for medical applications



Product description Snap-In IP67 (subminiature) female panel mount connector, Contacts: 3, shielding is not possible, solder, IP67

Area Snap-In IP67 (subminiature) series 620

Order number 99 9208 050 03

Security notices

The connector must not be connected or separated under load. Non-observance and incorrect use can result in personal injury.

The connectors are designed for use in plant, control system and electrical equipment. The end user is responsible for checking whether the connectors are suitable for use in other applications.

To prevent the connector being opened unintentionally when used in electrical circuits containing hazardous life parts, the thread between the housing and the connector head must be secured using a suitable cyanoacrylate adhesive. This does not apply to connectors used in SELV and PELV circuits according to IEC 61140 (EN 61140, VDE 0140-1)

Connectors with degree of protection IP 67 and IP 68 are not suitable for use under water. When used outdoors, the connectors must be separately protected against corrosion. For further information about IP degrees of protection refer to 'Technical support' in the Download Centre.